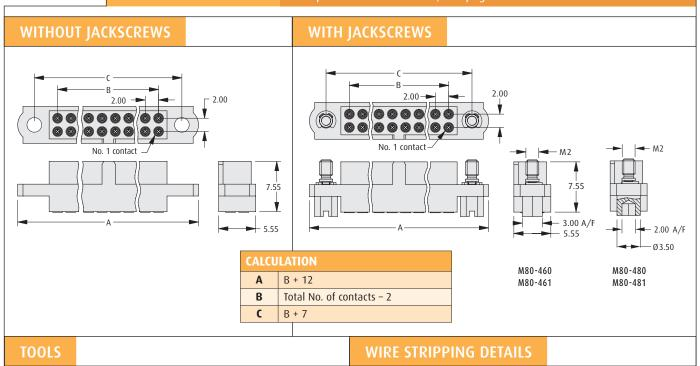
## Manufacturer Part No: M80-4602605

# **Datamate Connectors**



**Recommended Crimp Tool** – M22520/2-01

Positioner – T5747

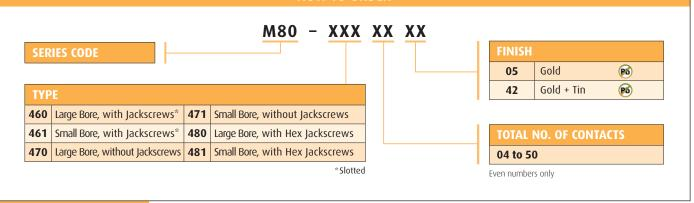
Contact Insertion/Removal Tool – Z80-280

See pages 77 to 79

Instruction sheets available at www.harwin.com/downloads/instructions

## Ø1.10 max.

**←** 2.00 Nominal



All dimensions in mm.





















# Customer Information Sheet

DRAWING No.: M80-460XXXX

SHEET 2 OF 2

IF IN DOUBT - ASK

NOT TO SCALE

THIRD ANGLE PROJECTION

SPECIFICATIONS: MATERIAL:

FINISH:

ELECTRICAL:

MECHANICAL:

**ENVIRONMENTAL:** 

PACKING:

mm<sup>2</sup>

ALL DIMENSIONS IN mm

MOULDING = GLASS-FILLED PPS. UL94V-O. BLACK

05 = 0.3 µ GOLD CLIP. 0.25-0.3 µ GOLD SHELL

42 = 0.3 u GOLD CLIP. 3.5-5.0 u 100% TIN SHELL

CONTACT CLIP = BERYLLIUM COPPER

JACKSCREW. CIRCLIP = STAINLESS STEEL

CURRENT RATING AT 25°C = 3.0A MAX

CURRENT RATING AT 85°C = 2.2A MAX WORKING VOLTAGE = 120V AC/DC VOLTAGE PROOF = 360V AC/DC CONTACT RESISTANCE = 25 m $\Omega$  MAX

INSULATION RESISTANCE = 100 MO MIN

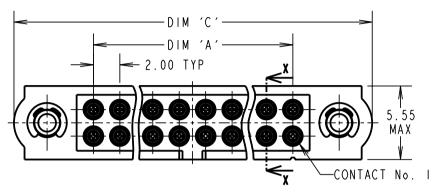
TEMPERATURE RANGE = -55°C TO +125°C

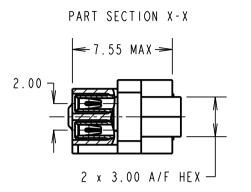
INSERTION FORCE (Ø 0.5mm GAUGE) = 2.8N MAX

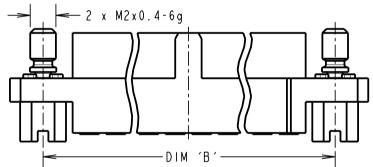
WITHDRAWAL FORCE  $(\emptyset 0.5 \text{mm GAUGE}) = 0.2 \text{N MIN}$ 

DURABILITY = 500 OPERATIONS

CONTACT SHELL = BRASS







### NOTES:

- I. CONNECTOR IS SUPPLIED WITH CONTACTS LOOSE.
- 2. FOR EXTRA CONTACTS, USE PART NUMBER M80-0110005 FOR M80-460XX05 AND M80-0110001 FOR M80-460XX42.
- 3. RECOMMENDED WIRE TYPE = BS 3G 210 TYPE A. PTFE INSULATED 22 AWG. MAX INSULATION DIAMETER = ØI.IOmm. STRIP WIRE BY 2.00mm.
- 4. RECOMMENDED HAND CRIMP TOOL = M22520/2-01 WITH POSITIONER T5747.
- 5. CONTACT INSERTION AND EXTRACTION TOOL = Z80-280
- 6. INSTRUCTION SHEETS ARE AVAILABLE.

DIMENSION	CALCULATION				
DIM 'A'	TOTAL No. OF CONTACTS – 2				
DIM 'B'	TOTAL No. OF CONTACTS + 5				
DIM 'C'	TOTAL No. OF CONTACTS + 10				

EXAMPLE: CONNECTOR WITH 20 CONTACTS, GOLD CLIP AND 100% TIN SHELL, M80-4602042

DIM 'A' = 18.00mm. DIM 'B' = 25.00mm. DIM 'C' = 30.00mm

ORDER CODE:
M80-460XXXX
TOTAL No. OF CONTACTS  04 TO 50 (EVEN NUMBERS ONLY)
FINISH CODE  05 - GOLD CLIP, GOLD SHELL  42 - GOLD CLIP, 100% TIN SHELL

LOOSE FOR COMPLETE SPECIFIC SPECIFICATION COO5XX (LATEST ISSUE)	ATION	, SEE	COMPONEN	T	
280					
	RA	2	18.06.08	10059	
	NAME	ISS.	DATE	C/NOTE	
_	APPROVED: R.ADDE				
	CHECKED: M.G.PLESTED				
	DRAWN: W. J. BOURNE				
	CUSTOMER REF.:				

SSEMBLY DRG:

## 

mis@harwin.com

HARWIN Europe (UK)

HARWIN Asia TEL: 603 893 5376 TEL: 023 9231 4545 TEL: +65 6 779 4909 FAX: 603 893 5396 FAX: 023 9231 4590 FAX: +65 6 779 3868 mis@harwin.co.uk mis@harwin.com.sa

THIS DRAWING AND ANY INFORMATION OR DESCRIPTIVE MATTER SET OUT HEREON ARE CONFIDENTIAL AND COPYRIGHT PROPERTY OF THE HARWIN GROUP AND MUST NOT BE DISCLOSED, LOANED, COPIED OR USED FOR MANUFACTURING. TENDERING OR FOR ANY OTHER PURPOSE WITHOUT

THEIR WRITTEN PERMISSION

TOLERANCES  $X = \pm 1$ mm X.X = +0.25mm $X.XX = \pm 0.10$ mm  $X.XXX = \pm 0.01$ mm ANGLES = ±5°

UNLESS STATED

MATERIAL: SEE ABOVE FINISH: SEE ABOVE

S/AREA:

TITLE: JACKSCREW DATAMATE DIL CRIMP (LARGE BORE) FEMALE ASSEMBLY

DRAWING NUMBER: M80-460XXXX SHT OFa