


# Remote control Servo H / Valve H

Pneumatic proportional remote control valve series

Catalogue PDE 2513TCUK-ab



# Parker solutions for the Truck and Trailer Industry



Parker's many years of experience in designing pneumatic products and systems for the truck and trailer industry has produced a depth of "industry specific" knowledge unrivalled in the market place, with a wealth of products, both standard and custom built ideally suited to a wide range of applications.

Throughout Europe Parker has a team of Application Engineers and Design and System Engineers who work closely with customers to understand their requirements and to ensure the optimum engineering solution is provided.

Parker is certified of the Quality System SS-EN ISO9000:2000, ISO14000. Parker's key road transport products are proven in the Industry main conform to ISO TS 16949, DOT fmvss106, DIN 74324 NFR-12632

#### The principal application areas that Parker have experience in include:

- PTO control systems
- · Lower/raiser applications
- Axle liftsystems
- Cargo door opening systems
- · Gear shift applications
- · Refuse truck applications

- Fire truck applications
- Heavy duty products
- Container handling systems
- Fuel systems
- · Seat adjustments



















# Servo H / Valve H

#### **Pneumatic Remote Control**

The Servo H/Valve H series is a pneumatic proportional pilot pressure reducing valve, especially designed to control position cylinders built into hydraulic proportional remote control systems.

Servo H/Valve H valve series is designed for both, mobile and industrial applications, like hookloaders, skiploaders, frontloaders, small cranes control, forklift trucks, proportional speed control in both directions of airmotors, in short anywhere a pneumatic proportional movement is needed.

The program consists of a range of double acting proportional pressure reducing valves, with or without a pneumatic push button or electric switch integrated into the lever of the Servo valve. Pneumatic push button controlled 3/2-way valves, electric lamp modules and electric switch units can be easily combined with proportional Servo H series. Detection of movements or end positions can be shown easily by using an electric indicator module. The modular design of Servo H series, allows the combination of multiple functions into one compact design.

By using proven sealing techniques, manufacturing methods and the experience of former Servo series, makes the Servo-H/Valve H products a reliable series with an high life expectation.

#### Catalogue Layout

This catalogue has been designed to give a brief overview of the Servo H/Valve H valve series. This catalogue should give you the opportunity to make a choice from the different servo and valve functions available, so that Parker can provide the best solution in accordance with your wishes for the application.

General information, design functions and ordering-keys are given first for Servo H modules, followed by general information design and function and ordering keys for Valve H modules. Information about available accessories technical data, dimension drawings complete assemled units and repair kits are at the back of the catalogue.

#### How to order

If specifing a Servo H or Valve H module combined with accessories, to suit a specific application, use the ordering codes for Servo H, Valve H or accessories. Below the ordering code charts are the most popular standard order codes.

Parker can pre-assembled a complete unit of Servo H. This gives you the benefit of receiving a pre-assembled module, which has been factory tested by Parker for function. By this you will save assembling time and costs.





# Table of contents

Contents	Page
General  Parker transport  Pneumatic remote control  Lay-out  How to order	2 2
Servo H  • General  • Design and function Servo H  • Ordering key	4
Valve H  • General  • Design and function valve H  • Ordering key	6
Accessories  Connection flange set  Electic indicator unit  Control cylinder for hydraulic control block  Roller valve DSA/VA  Pictogram	8 8
Technical data	9
Dimensions      Complete assembled units      Spare parts	11





# Servo H / Valve H

#### General Servo H

Servo H series consists of a complete range of hand operated, pneumatic proportional valves, intended for remote control.

Servo H series are designed for many different applications, both mobile and industrial. Servo H series can be applied to control directional hydraulic spool valves and servo cylinders for hook arms systems, front and end loaders, mobile cranes and portal systems.

Other applications are speed control of air motor, assembling, sawing and cutting systems.

#### Design and function Servo H

The modular valve series Servo H can be easily combined with push buttons actuated Valve H series, and electric indicator modules. Each module can be assembled in random order for the best possible solution for the application and optimum ergonomics for operator. A connection flange for central air supply and central exhaust function makes the configuration very compact.

Robust design and choice of materials, sealing and production technique's makes Valve H series a reliable product. Servo modules are constructed from sections of two pressure reducing valves, with linear characteristics for proportional control.

Single Servo H series are available with lever in-line or lever 90° rotated. Depending on the application, the lever can be equipped with pneumatic or electric switch for "high flow" function. Double integrated servo modules are always 90° rotated and can be equipped with of without electric switch.

A stand-alone module can be chosen where space is at a premium. Stand-alone modules can not combined with other modules.

Pneumatic and electric connections for outlet signals are located on bottom side of the modules. Modules will be standard delivered with push-in connectors Ø 4 mm for pneumatic signals. Electrical connections can be made via an electrical connection block.

Symbols for movements, servo function and on/off functions can be shown by using pictograms. Pictogram can be assembled into the knob of the servo or front of a module.

All components can be assembled in random order. Each module will be delivered with special connection screws. This gives you the freedom of assembling the unit as required. All modules are supplied with o-rings for a reliable leak free seal between modules.

Parker can deliver complete assembled units or single modules. This provides the best possible flexible delivery options for you. Ask your local Parker Sales offices for best possible solution.



#### Servo H1

Pneumatic proportional valve. Available handle actuations:

- lever in line
- lever 90° rotated



#### Servo H2

Pneumatic proportional valve, with pneumatic push-button integrated into the lever, for extra pneumatic signal. Available handle actuations:

- lever 90° rotated



#### Servo H3

Pneumatic proportional valve, Stand-alone module, available in different version, normal actuation (H1), with electric switch integrated in lever (H5) and with mechanical lock (H4).



#### Servo H4

Pneumatic proportional valve, with mechanical lock. Available handle actuations:

- lever in line
- lever 90° rotated



Servo H5

Pneumatic proportional valve, with electrical switch integrated into the lever, for extra electric signal. Available handle actuations:

- lever in line
- lever 90° rotated



Servo H6

Pneumatic proportional valve, with 3 position electric switch integrated in to lever.

Available handle actuations:

- lever in line
- lever 90° rotated



#### Servo-double

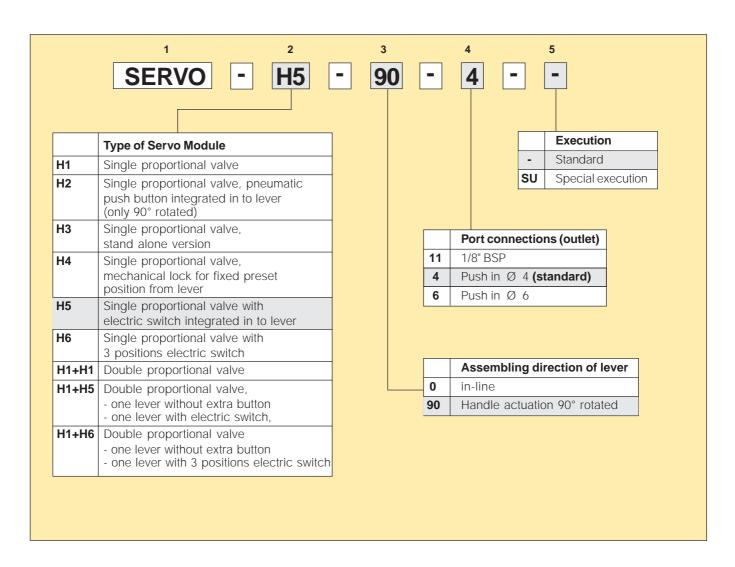
Double proportional valve, both levers always 90° rotated. Each type of handle actuation is available.

- H1+H1
- H1+H5
- H1+H6





#### **Ordering-key Servo H**



#### Standard order codes

Single	Order code	Double	Order code
Servo H1-0-4	3500600	Servo H1+H1-4	3501200
Servo H1-90-4	3501400	Servo H1+H5-4	3501900
Servo H2-90-4	3501500	Servo H1+H6-4	3522800
Servo H3+H1-0-4	3500800		
Servo H3+H4-0-4	3512900		
Servo H3+H5-0-4	3519300		
Servo H4-0-4	3500900		
Servo H4-90-4	3501600		
Servo H5-0-4	3501000		
Servo H5-90-4	3501700		
Servo H6-0-4	3514600		

For central air supply and exhaust of a module or complete pre-assembled Servo H-unit a connection flange is always required. More information can be found on page 8.





### Remote control

# Servo H / Valve H

#### **General Valve H**

Valve H series consists of a complete range of push-button controlled 3/2-way valves, intended for remote control.

Valve H series are designed for many different applications, both mobile and industrial. Servo H series can be applied to control directional hydraulic spool valves for safety pins, lock's and actuators, for hook arms systems, front and end loaders, mobile cranes and portal systems.

Other applications are speed control of air motors, assembling, sawing and cutting systems.

#### **Design and function Valve H**

The modular series Valve H can be combined with other Servo H series and electric indicator modules. Each module can be assembled in random order for best possible solution for the application and optimum ergonomics for operator. Connection flange for central air supply and central exhaust function makes the configuration very compact.

Robust design, choice of materials, seals and production technique's makes Valve H series a reliable product. Valve H modules are available in different version's, double 3/2-way, push button controlled, spring return into one module, single 3/2-way push button controlled, spring return and single push/pull button controlled 3/2 way, two positions. Electric switches modules are under development. Ask your local Parker Sales offices for possibilities.

Pneumatic connections for outlet signals are located on bottom side of valve modules. Modules will standard be delivered with push-in connectors  $\emptyset 4$  mm.

Symbols for movements functions and on/off functions can be the bottom valve modules. Modules are supplied as standard with push-in  $\emptyset$ 4 mm connectors.

All components can be assembled in random order. Each module is supplied with special connection screws. This provides the freedom to assemble a unit consisting of different Valve H and Servo H modules as required.

Parker can deliver complete assembled units or single modules. This provides the best possible flexible delivery options for you. Ask your local Parker Sales offices for best possible solution.



#### Valve H1

Double push-button controlled 3/2-way valve, spring return



Valve H2

Single push/pull-button controlled 3/2-way valve, two positions



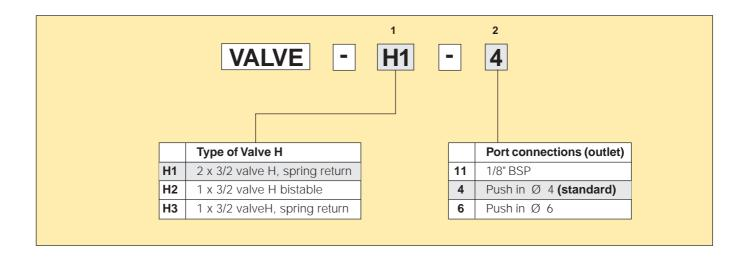
Valve H3

Single push-button contolled 3/2-way valve, spring return





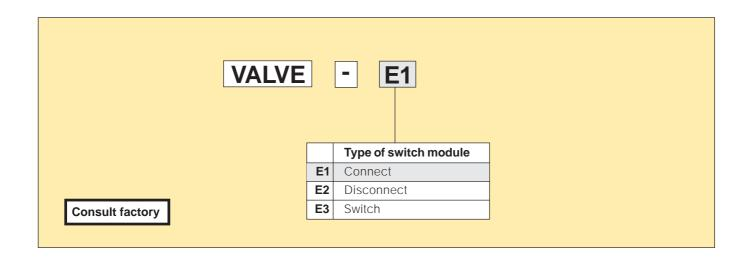
#### Ordering-key Valve H



#### Ordering codes / Available standard order codes

Single	Order code
Valve H1-4	3500500
Valve H2-4	3500400
Valve H3-4	3503700

#### **Electrical switch unit**



For central air supply and exhaust of a module or complete pre-assembled Servo H-unit a connection flange is always required. More information can be found on page 8.





# Servo H / Valve H

Accessoires		Туре	0	rder code
.6	Connection flange set For central air supply and exhaust a connection flange is required. A set consists of inlet flange and blind flange. Inlet flanges are supplied with push-in connectors Ø 6 mm for both air supply and exhaust.	CFH6 CFH12	Ø 6 mm (standard) G1/4"	3500200 3500300
	Electric indicator unit Electric indicator modules can be combined with Servo H and Valve H modules for detection of movements or safety position indication. Electric indicator modules are equiped with 2 LED's, 24V. Electric connections can be found on the bottom of the module.	EML-24-GR EML-24-GO EML-24-GG EML-24-RR EML-24-OO	green/red green/yellow green/green red/red yellow/yellow	3503200 3503300 3503400 3503100 3503500
	Control cylinder for (proportional) hydraulic control block The cylinders mounted on the hydraulic valve block shift valves are equipped with springs for centre positioning. By using dedicated cylinders with the correct spring forces, we are able to create the best possible control system. The type of cylinder depends on the dimensions of the hydraulic valveblock used.	REG 40/7+7		3095900
	Roller valve DSA/VA  The "roller" valve is used for detecting movements or end position sensing.  They are suitable for applications with extreme conditions and are resistant to dirt, rain, water, salt and high pressure steam used to clean trucks.  To cope with such conditions the valve is made of brass and completely closed, to prevent water ingress. All the non-connected ports are equipped with check valves which prevents water.		DSA 107-GR-SU VA 107-GR-SU	3050600 3050700



#### **Pictogram**

For a better recognition of control signals Pictogram set and movement of each module a set of pictogram can be ordered. Pictogram can be easily assembled into the lever or push-button

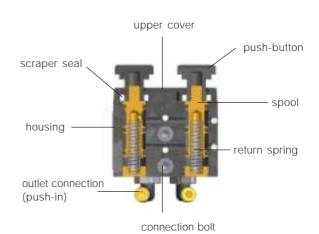
check valves which prevents water and dirt from entering the valve.

3511500





# bellow upper cover tumbler housing control spring ho outlet connection (push-in) connection bolt



Valve H

#### **Technical data**

#### **Pneumatic**

Working medium : Compressed air Supply pressure : max. 8 bar

Controlpressure : 0-8 bar linear characteristics

Flow rate : 187 l/min.

Hysteresis : max. 1 bar

Temperature ranges : -10°C / +70°C

Air quality : Filtered to min. 50 micron,

lubricated or non-lubricated, dried to drewpoint of +3°C. Once lubrication is applied, this must be maintained.

Lever force : 4 Nm fully actuated at 8 bar

#### Port connections inlet:

Central air supply (P) : Push-in connector ø6 mm Central exhaust (R) : Push-in connector ø6 mm

#### Port connections outlet:

ServoH : Push-in connector Ø4 mm Valve H : Push-in connector Ø4 mm

: Other port connections on

request

#### Weight:

Flange set : 0,22 kg
Valve H : 0,26 kg
Servo H : 0,38 kg
Servo H-90 : 0,60 kg
Servo H+H : 0,66 kg

#### **Electrical:**

Two position contact : resistive load

2A - 24 VDC 5A - 250 VAC

: inductive load 3A - 250 VAC

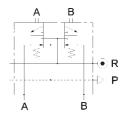
#### Materials:

Valve body : Anodised aluminium
Top cover : Thermoplastic
Knob : Thermoplastic
Lever : Stainless steel
Seals : Nitrile rubber
Spool : Brass

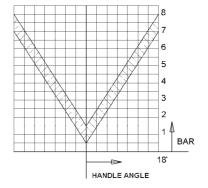
Screws : Stainless steel

#### Servo H

# A B



Valve H



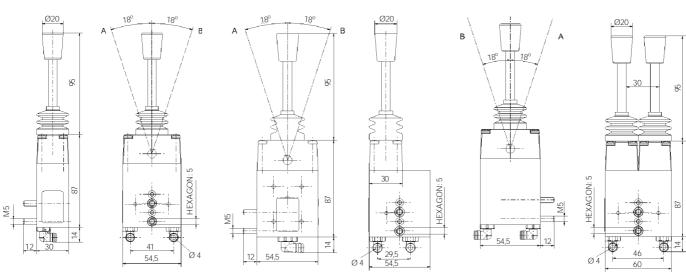


#### **Dimensions**

Servo H... in line

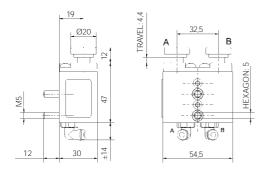



Servo double

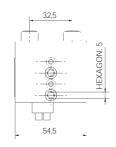


Valve H...

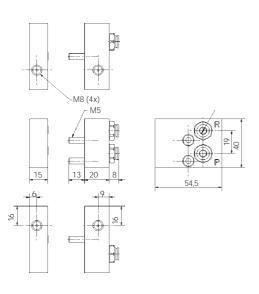
EML-24-GR

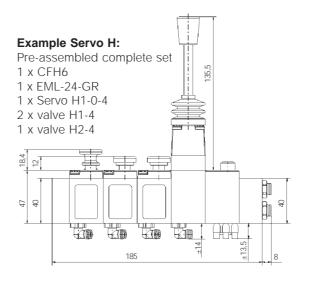


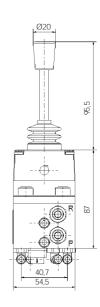




#### CFH6







#### Parker can preassemble complete sets

Parker can pre-assemble a complete set of Servo H/Valve H for you. This gives you the benefit of ordering one complete item number for several Servo H/Valve H modules, pre-assembled and factory tested. Pre-assembled sets consist of a connection flange with servo module combined with several valve modules.

Description Single	Order code	Description Single	Order code
Servo H1-4+CFH6	3511700	Servo H5-4+CFH6	3513800
Servo H1-4+1xValve H1-4+CFH6	3511800	Servo H5-4+1xValve H1-4+CFH6	3513900
Servo H1-4+2xValve H1-4+CFH6	3511900	Servo H5-4+2xValve H1-4+CFH6	3514000
Servo H1-4+3xValve H1-4+CFH6	3512000	Servo H5-4+3xValve H1-4+CFH6	3514100
Servo H1-90-4+CFH6	3512100	Servo H5-90-4+CFH6	3514200
Servo H1-90-4+1xValve H1-4+CFH6	3512200	Servo H5-90-4+1xValve H1-4+CFH6	3514300
Servo H1-90-4+2xValve H1-4+CFH6	3512300	Servo H5-90-4+2xValve H1-4+CFH6	3514400
Servo H1-90-4+3xValve H1-4+CFH6	3512400	Servo H5-90-4+3xValve H1-4+CFH6	3514500
Servo H2-90-4+CFH6	3512500		
Servo H2-90-4+1xValve H1-4+CFH6	3512600		
Servo H2-90-4+2xValve H1-4+CFH6	3512700	Description Double	Order code
Servo H2-90-4+3xValve H1-4+CFH6	3512800		
		Servo H1+H1-4+CFH6	3514800
Servo H4-4+CFH6	3513000	Servo H1+H1-4+1xValve H1-4+CFH6	3514900
Servo H4-4+1xValve H1-4+CFH6	3513100	Servo H1+H1-4+2xValve H1-4+CFH6	3515000
Servo H4-4+2xValve H1-4+CFH6	3513200	Servo H1+H1-4+3xValve H1-4+CFH6	3515100
Servo H4-4+3xValve H1-4+CFH6	3513300	Servo H1+H5-4+CFH6	3515200
Servo H4-90-4+CFH6	3513400	Servo H1+H5-4+1xValve H1-4+CFH6	3515300
Servo H4-90-4+1xValve H1-4+CFH6	3513500	Servo H1+H5-4+2xValve H1-4+CFH6	3515400
Servo H4-90-4+2xValve H1-4+CFH6	3513600	Servo H1+H5-4+3xValve H1-4+CFH6	3515500
Servo H4-90-4+3xValve H1-4+CFH6	3513700	Servo H1+H6-4+CFH6	3522900

Pre-assembled Servo H units not mentioned in the catalogue can be put together on request. Ask your local Parker Sales Office for information and available possibilities.

#### Spare parts / Repair kits

For each module spare parts and seal kits are available. They contain all the required parts needed for maintenance Where required pre-assembled parts will be delivered for simple maintenance of the Servo/Valve H series. For easy recognition all modules will be labeled. When ordering seal kit / top cover, please refer to this code number.

#### Seal kit

Complete seal kits consisting of all components which are subjected to friction.

Description	Order code
Servo H1 / Servo H1-90 / Servo H3+H1	3515600
Servo H2-90	3515700
Servo H4 / Servo H4-90 / Servo H3+H4	3515800
Servo H5 / Servo H5-90 / Servo H3+H5	3515900
Servo H6	3514600
Servo H1+H1	3516100
Servo H1+H5	3501900
Valve H1	3516300
Valve H2	3516400
Valve H3	3516500

#### Top cover complete

Complete pre-assembed top covers can be ordered for easy maintenance of a ervo module.

scription	Order code	Description	Order code
vo H1 / Servo H1-90 / Servo H3+H1	3515600	Servo H1 / Servo H1-90 / Servo H3+H1	3516600
vo H2-90	3515700	Servo H2-90	3516700
vo H4 / Servo H4-90 / Servo H3+H4	3515800	Servo H4 / Servo H4-90 / Servo H3+H4	3516800
rvo H5 / Servo H5-90 / Servo H3+H5	3515900	Servo H5 / Servo H5-90 / Servo H3+H5	3516900
vo H6	3514600	Servo H6	3517000
vo H1+H1	3516100		
vo H1+H5	3501900		
ve H1	3516300		
ve H2	3516400		
ve H3	3516500		
rvo H1+H1 rvo H1+H5 ve H1 ve H2	3516100 3501900 3516300 3516400	Servo H6	351700





# www.parker.com

# **Pneumatic Division** Sales Offices

Austria - Wr.Neustadt

Tel: +43 2622 23501 Fax: +43 2622 66212

**Belgium - Nivelles** 

Tel: +32 067 280 900 Fax: +32 067 280 999

Czech & Slovak Republics - Prague

Tel: +420 283 085 221 Fax: +420 283 085 360

Denmark - Ishøj

Tel: +45 43 560400 Fax: +45 43 733107

Finland - Vantaa

Tel: +358 9 4767 31 Fax: +358 9 4767 3201

France - Evreux

Tel: +33 820 825 239 Fax: +33 820 029 870

**Germany - Mettmann** 

Tel: +49 2104 137-0 Fax: +49 2104 137-500

**Greece - Athens** 

Tel: +30 10 933 6450 Fax: +30 10 933 6451

**Hungary - Budapest** 

Tel: +36 1 220 4155 Fax: +36 1 422 1525

Italy - Corsico, Milan

Tel: +39 02 4519 21 Fax: +39 02 4479 340

Netherlands - Oldenzaal

Tel: +31 541 585000 Fax: +31 541 585459

**Norway - Langhus** Tel: +47 6491 1000 Fax: +47 6491 1090

Poland - Warsaw

Tel: +48 22 863 49 42 Fax: +48 22 863 49 44

Portugal - Leça da Palmeira

Tel: +351 22 999 7360 Fax: +351 22 996 1527

Romania - Bucharest

Tel: +40 21 252 3382 Fax: +40 21 252 3381

Russia - Moscow

Tel: +7 095 234 0054 Fax: +7 095 234 0528 Slovenia - Novo mesto Tel: +386 7337 6650 Fax: +386 7337 6651

Spain - Madrid

Tel: +34 91 675 7300 Fax: +34 91 675 7711

Sweden - Spånga

Tel: +46 (0) 8 5979 5000 Fax: +46 (0) 8 5979 5110

Switzerland - Biel

Tel: +41 32 3653711 Fax: +41 32 3653730

**UK - Cannock** 

Tel: +44 1543 456000 Fax: +44 1543 456001

Ukraine - Kiev

Tel: + 380 44 220 7432 Fax: + 380 44 220 6534



Parker Pneumatic B.V. Nijverheidsweg 1 3341 LJ Hendrik-Ido-Ambacht The Netherlands

We reserve the right to make alterations without prior notification. Edition 03.05