

### Overview

GE's 4-port Industrial Ethernet to Fiber Media Converters are now IFS. Industrial Ethernet to Fiber Media Converters offer four 10/100Mbps Ethernet ports and 100BaseFX transmission on either multi-mode or single mode optical fiber provides optimum bandwidth usage. Specifically designed for stable and reliable operation in electrically harsh and climatically demanding environments, the module's slim, IP-30 standard metal case accommodates DIN rail or wall mounting for efficient installation in multiple applications.

These converters are engineered with a high-performance switch architecture capable of providing a non-blocking switch fabric and wire-speed throughput as high as 1Gbps or 1.2Gbps. With its 2K MAC address table, these media converters offer wire-speed packet transfer performance without the risk of packet loss. The Flow Control function allows these modules to deliver fast and reliable data transfer.

Available in multi-mode or single-mode configurations, the converters deliver distances up to 2km or 15km respectively. Providing extended distance Ethernet transmission, these units are well suited for remotely deployed edge devices such as IP cameras, access control, VoIP and wireless access points. IFS also provides a multi-mode dual-fiber version for drop and insert network topologies.

MC-4TX Series 4-port Industrial Ethernet to Fiber Media Converters

## **Standard Features**

### **RJ-45 Ports**

- 4-Port 10/100Base-TX
- Auto MDI/MDI-X
- Auto-negotiation

### Fiber Ports

- 1-Port 100Base-FX multi-mode fiber (MC-4TX1FXMM-2Km)
- 1-Port 100Base-FX single-mode fiber (MC-4TX1FXSM-15Km)
- 2-Port 100Base-FX multi-mode fiber (MC-4TX2FX)

### **High Performance Architecture**

- Complies with the IEEE 802.3, IEEE 802.3u, Fast Ethernet standard
- Store-and-Forward switching architecture and mode with wire-speed filtering and forwarding rates
- Prevents packet loss with back pressure (half-duplex) and IEEE 802.3x PAUSE frame-flow control (full-duplex)
- Integrated address-lookup engine supports 2K absolute MAC addresses
- CSMA/CD Protocol
- Automatic source-address learning and aging
- Support to handle up to 1522 bytes packet size

### **Robust Hardened Design**

- Slim IP-30 metal case for protection
- Provides either DIN-rail or wall-mounting
- Operating temperature from -10°~60°
- 12 to 48 VDC, redundant power with reverse-polarity protection
- · Removable terminal block for master and slave power
- Alarm relay output for power-failure alert
- Voltage/surge-suppression
  - EFT 6000VDC protection for power lines
  - ESD 6000VDC protection for Ethernet
- Complies with IEC60068-2-xx standards for free-fall, shock and vibration
- Wide operating temperature range of  $-10^{\circ}$  C  $\sim +60^{\circ}$  C

### Warranty

• 3-year limited warranty







MC-4TX1FXMM-2Km

MC-4TX1FXSM-15Km

MC-4TX2FX

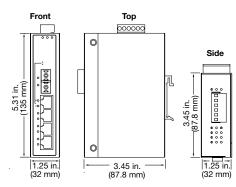
# 4-port Industrial Ethernet to Fiber Media Converter Specifications

	Part No.	MC-4TX1FXMM-2Km	MC-4TX1FXSM-15Km	MC-4TX2FX	
	Description				
RJ45 Ports	10/100Base-TX Connectors	RJ-45 (4)			
	Port Configuration	Auto MDI/MDI-X			
	Port Speed	Auto-negotiate			
	Electro Static Discharge (ESD) Protection	6KV DC			
Fiber Ports	100Base-FX SC Connectors	1	1	2	
	Optical Fiber Type	Multi-mode (62.5/125µm or 50/125um)	Single-mode (9/125µm)	Multi-mode (62.5/125µm or 50/125µm)	
Œ	Optical Distance	2km	15km	2km	
	Optical Wavelength	1300nm	1310nm	1300nm	
Optical	TX Launch Power (dBm)	Max:-14 Min: -19.0	Max:-7 Min: -20	Max:-14 Min: -19.0	
õ	Receiver Sensitivity (dBm)	-34.5	-28	-34.5	
	Maximum Input Power (dBm)	-14	-8	-14	
	Switch Architecture	Store-and-Forward			
ЭСe	Switch Fabric	1Gbps / non-blocking	1Gbps / non-blocking	1.2Gbps / non-blocking	
Switch Performance	Throughput (Packet per second)	0.744Mpps@64bytes	0.744Mpps@64bytes	0.892Mpps@64bytes	
Per	Address Table	2K entries			
litch	Shared Data Buffer	1Mbit on-chip frame buffer			
ŝ	Maximum Frame Size	1522 Bytes packet			
	Flow Control	Back pressure for Half-Duplex IEEE 802.3x PAUSE Frame for Full-Duplex			
ų	Power	Power input 1 – Green; Power input 2 – Green			
cators	Power Fault	Proper Operation –Off; Fault –Green			
	RJ-45 (10/100Mbps)	100Mbps Activity –Green; 10Mbps Activity –Off			
LED Ind	Fiber (100Base-FX)	Connected to network –Green			
	Optical Link	Link established –Steady Green; TX/RX Activity – blinking Green			
	Supply Voltage	12~48 VDC, Redundant power with polarity-reverse protection function			
	Power Consumption	9.1Watts / 31BTU max.	9.1Watts / 31BTU max.	11.6Watts / 40BTU max.	
anical	Electrical Fast Transient (EFT) Protection	6KV DC			
lechi	Power and Alarm Fault Connector	6-pin removable screw terminal			
Electrical & Mechanical	Alarm Fault Relay	24VDC – 1A max.			
	Enclosure	IP-30 slim-type metal case			
Ĕ	Mounting	DIN-rail kit and wall-mount ear			
	Dimensions (in/cm) (W x D x H)	5.31 x 3.42 x 1.26 inch / 13.5 x 8.7 x 3.2cm			
	Weight (lbs./kg)	0.965 lbs./.437kg	0.965 lbs./.437kg	0.977 lbs./.437kg	

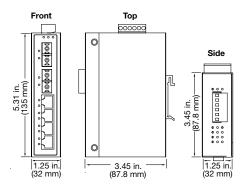
# 4-port Industrial Ethernet to Fiber Media Converter Specifications cont.

	Part No.	MC-4TX1FXMM-2Km	MC-4TX1FXSM-15Km	MC-4TX2FX	
	Description				
tal	MTBF	> 100,000 Hrs @ 25°C			
Standards Compliance Environmental	Operating Temperature	-10°C~60°C	-10°C~60°C	-10°C~60°C	
	Storage Temperature	-40°C~85°C	-40°C~85°C	-40°C~85°C	
	Relative Humidity	5%~95% (non-condensing)			
	IEEE Standards	IEEE 802.3 10Base-T IEEE 802.3u 100Base-TX /100Base-FX IEEE 802.3x Flow Control and Back pressure			
	IEC Standards	IEC60068-2-32(Free fall) IEC60068-2-27(Shock) IEC60068-2-6(Vibration)			
	EIA/TIA-568 Standards	2-Pair UTP Cat. 3, 4, 5 (100meters, max.) EIA/TIA-568 100-ohm STP (100meters, max.)			
	Regulation	FCC Part 15 Class A, CE			
	Safety	UL, cUL			

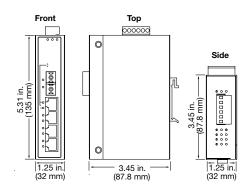
## **Dimensional Diagrams**



MC-4TX1FXMM-2Km



MC-4TX2FX





North America

T 888-437-3287

F 503-691-7566 E sales@ifs.com

Asia

T 852-2907-8108 F 852-2142-5063

Australia and New Zealand

- T 613-9239-1200 F 613-9239-1299
- 1 013-9239-128

Europe

T 44-113-238-1668 F 44-113-253-8121

Latin America

T 561-998-6100

F 561-994-6572

interlogix.com ufcfireandsecurity.com

Specifications subject to change without notice.

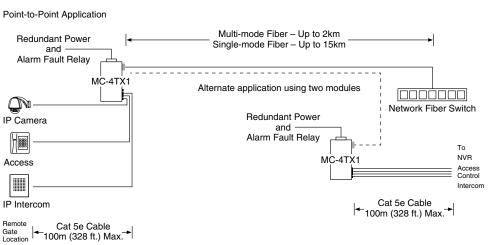
© 2011 Interlogix, A UTC Fire & Security Company. All rights reserved.

GE and the GE monogram are trademarks of the General Electric Company and are under license to UTC Fire & Security, 9 Farm Springs Road, Farmington, CT 06034-4065

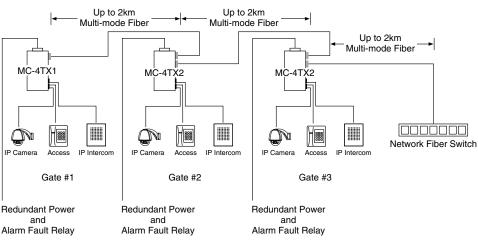
## **Ordering Information**

MC-4TX1FXMM-2Km	4-port Fast Ethernet to 1 Fiber Port
MC-4TX1FXSM-15Km	4-port Fast Ethernet to 1 Fiber Port
MC-4TX2FX	4-port Fast Ethernet Drop-and-Repeat 2 Fiber Ports

# **Typical Applications**



#### **Drop-and-Repeat Application**



Security Products by GE are now part of the UTC Fire & Security family

