PRODUCT DATA SHEET ECD v1.10

ELECTRONIC CONDENSATE DRAIN

ECD

DESCRIPTION

ECD series have been developed for fully automatic discharging of condensate or any other non-aggressive fluid from compressed air(1) system. The units can be installed as external drain on any application specified below. Condensate accumulates in the collecting reservoir and when the level is high enough condensate is being discharged from the system without any air losses. Fluid level is detected by precise capacitive level sensor. Special self-cleaning direct acting valve assures reliable operating. ECD series is also equipped with operation alarm, led indicator, test button and internal strainer.



APPLICATIONS (2)

- Air Compressor (piston or screw)
- After-cooler
- Cyclone condensate separator
- Pressure vessel/Air tank
- Air dryer
- Air filter

TECHNICAL SPECIFICATION

Voltage	115VAC	115 V	115 V +/-10%		
230VAC		230 V +/-10%			
Power	115VAC	2	24 VA		
	230VAC	2	24 VA		
Frequency		50 -	50 – 60 Hz		
Power interface		3 x 0	3 x 0,75mm ²		
Protection class		I	IP54		
Potential free contact		max. 24V, max. 20mA,	max. 24V, max. 20mA, NC contact, potential free		
Operating pressure		0 - 16 bar(g)	0 - 232 psi		
Operating temperature		1,5 – 65°C	35 – 149 °F		
Operating media		Condensate (air, wa	Condensate (air, water, oil); Non-agressive		
Inlet connec	ction	G	G 1/2"		
Outlet connection		G	G 1/8"		
Valve type		Solenoid direct acting	Solenoid direct acting valve, Normally closed		
Air vent option		,	YES		
Classification according to pressure equipment directive PED 97/23/CE (Fluid group 2)		Not required			
Directive 2004,	/108/EC (EMC directive)	,	YES		

MATERIALS

Housing	Aluminium	
Other housing parts	PA6 (polyamide) 30% glass fibre, PU (polyurethane)	
Pressureless housing parts	ABS	
Valve, dirt screen	Stainless steel 1.4057	
Level sensor	PP (polypropylene)	
Sealing	NBR	

Omega Air d.o.o. Ljubljana Cesta Dolomitskega odreda 10 1000 Ljubljana, Slovenia

Tel: +386 (01) 200 68 00 Fax: +386 (01) 200 68 50 e-mail: info@omega-air.si www.omega-air.si



 $^{^{(1)}}$ For any other technical gas please contact us or your local dealer.

⁽²⁾ ECD series can be used in variety of applications. For applications not listed please contact us or your local dealer.

PRODUCT DATA SHEET ECD v1.10

TYPES

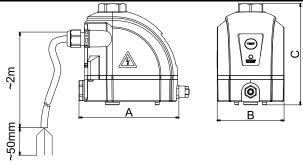
	ECD 15B ⁽³⁾	ECD 40B ⁽³⁾	ECD 90B(3)	ECD 150B ⁽³⁾
Drain capacity (7 bar/101 psi)	15 l/h 0,0088 scfm	40 l/h 0,0235 scfm	90 l/h 0,0529 scfm	150 l/h 0,0882 scfm
Volume	0,15 l	0,15 l	0,2 l	0,28 l
Mass	0,9 kg	0,9 kg	1,05 kg	1,15kg
Dimensions A x B x C [mm]	120 x 82 x 125	120 x 82 x 125	120 x 82 x 135	120 x 82 x 150
	11.6	20.4	CO C	111.6
Peak Compressor	11,6	29,4	60,6	111,6
Performance	9,3	23,5	48,5	89,3
[m³/min]	5,8	14,7	30,3	55,8
Peak Dryer	23,2	58,8	121,2	223,2
Performance	18,6	47,0	97,0	178,6
[m³/min]	11,6	29,4	60,6	111,6
Peak Filter	116	294	606	1116
Performance	93	235	485	893
[m³/min]	58	147	303	558
Compressor power [kW]	Up to 30	Up to 75	Up to 160	Up to 315

PED 2014/68/EU (Fluid group 2)
Category and module

Not required

Climate zone:

Northern Europe, Canada, Northern USA, Central Asia Central and Southern Europe, Central America South East Asian coastal regions, Oceania, Amazon and Congo regions

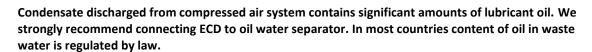


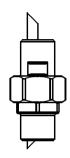
MAINTENANCE

Once per year make a visual check of the drain and make sure there is no visual damage or leakage. Clean reservoir and clean or replace internal strainer at least once a year. Intervals of cleaning depend on contamination of condensate. Sealing elements are subject to wear, which depends on various operating parameters such as pressure, temperature, dirt content, etc. So, replace the sealings if necessary.

RECCOMENDATIONS

- We recommend the use of ball valve between pressure vessel and inlet connection.
- We recommend the use of strainer element between pressure vessel and inlet connection.
- We recommend the use of nipple with venting tube to avoid generation of air bubbles. Nipple is screwed in inlet connection.





INFORMATION IN THIS DOCUMENT IS SUBJECT TO CHANGE WITHOUT NOTICE



Our quality management system is certified by BUREAU VERITAS in conformity with ISO 9001:2008 Reg. number: 200285

Omega Air d.o.o. Ljubljana Cesta Dolomitskega odreda 10 1000 Ljubljana, Slovenia

Tel: +386 (01) 200 68 00 Fax: +386 (01) 200 68 50

e-mail: info@omega-air.si www.omega-air.si



⁽³⁾ Available in 115VAC and 230VAC versions