Fire and Overheat Detector



DESCRIPTION

The Fire/Overheat Detector is a normally open device that helps to monitor fire and overheat conditions. It can be used in locations with high ambient temperatures.

The detector is made from welded stainless steel and is completely sealed. It is not repairable and cannot be disassembled. The detector is set to a specific alarm temperature when it is made at the factory and the temperature cannot be adjusted.

The detector electrically connects to its related equipment through two terminal posts with internal threads. Stainless steel screws attach the wiring from the related equipment to the two terminals. The detector mechanically attaches to the monitored area by 3/4-14 National Pipe Thread (NPT) located on the head of the detector. The temperature setting of the detector is marked on the hex body. See Figure 1 in the Outline Drawing for 17343-124 section for details.

PART NUMBERS AND TEMPERATURE SETTINGS

Fenwal P/N	Setting*	Color	
17343-124	140°F ± 7.5°F (± 4.17°C)	None	
17343-124	325°F ± 10°F (± 5.55°C)	Red	
17343-124	425°F ± 15°F (± 8.33°C)	Green	
17343-124	600°F ± 20°F (± 11.11°C)	Orange	
17343-124	725°F ± 25°F (± 13.88°C)	Gray	
* Specify heat setting when ordering.			

CONSTRUCTION

Hermetically sealed switch with glass to metal seals.

Set Point Temperature	Max Continuous Ambient Temperature
140°F (60°C)	40°F (38°C)
325°F (163°C)	225°F (149°C)
600°F (316°C)	500°F (260°C)
725°F (385°C)	625°F (329°C)

Insulation Resistance	20 Megohm @ 500 Vdc, terminals to shell
Dielectric Strength	500 VAC, 1 minute, terminals to shell
Contact Rating	0.5 AMP at 125 Vdc

The following details are shown on a detector head:

Customer Part Number

Customer Code

Part Number: 17343-124

• Date Code: XXYY (where XX = year, YY = week)



AGENCY APPROVALS FOR 17343-124

Agency	File Number	Rating	Agency Marking
CSA	1641537	Class I, Division 1, Group B, C, D	(F)
UL	E139663	Class I, Division 1, Group B, C, D	
UL	S4968	Heat Actuated Device for Special Applications	(JL)
ATEX	ITS03ATEX41211U	II 3G Ex nC IIC Gc	
IEC Ex	IECExETL12.0008U	Ex nC IIC	(Ex)
CE (Intertek)	101404110BOX-001	Control Circuit Devices and Switching Elements Electromechanical Control Circuit	C€
Federal State Institute VNIIPO	GOST R C-US.ПБ01.В02201	Safety Requirements for a Heat Detector	œ
Korean	14-KB4BO-0749U	Fire/Overheat Detector Ex nC IIC	S

HANDLING AND STORAGE

 Take precautions to ensure that the shell and threads are not subject to damage.

INSTALLATION

Note: Local Authorities Having Jurisdiction (AHJ) should be consulted before installation.

- The 17343-124 detector must be mounted into an IP 54 Rated enclosure that complies with the appropriate requirements for Equipment Group II Category 3 applications. Enclosures must have a 3/4 NPT opening to mount the detector.
- 2. Thread the unit into the 3/4 NPT opening at least 5 full turns and torque to 20 foot pounds (27 N m).
- 3. Ensure that enclosures are grounded.
- Connect system wiring to the detector's terminals per applicable electrical codes using 8-32 UNC 2A stainless steel slotted hex head screws with integral washer (provided).

F-03-001 Rev AB

OUTLINE DRAWING FOR 17343-124

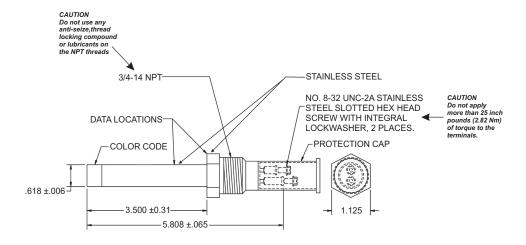
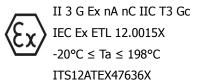


Figure 1. Fire/Overheat Detector

OPTIONAL OFFERING: EXPLOSION PROOF BOX ASSEMBLY

The Explosion Proof Box Assembly includes part number 17343-124 Heat Detector and Field wire Terminal housing. The Explosion Proof Box Assembly is available in right hand option (03-017343-127) and left hand option (03-017343-126) as shown in Figure 2 below.

The Assembly 03-017343-127 / 03 017343-126 is designed for installation in potentially explosive atmospheres and is certified with the following ratings:







Note: For additional requirements please refer to Series 03-017343-12X Installation Instructions for Fire/Overheat Detector Assembly.

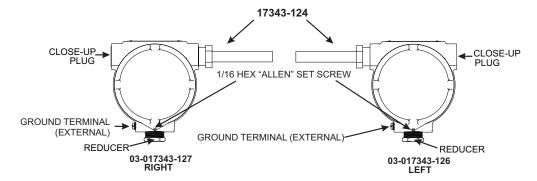


Figure 2. Explosion Proof Box Outline Drawing for 17343-126/127

This literature is provided for informational purposes only. KIDDE-FENWAL, INC. assumes no responsibility for the product's suitability for a particular application. The product must be properly applied to work correctly. If you need more information on this product, or have a particular problem or question, contact KIDDE-FENWAL, INC.

